



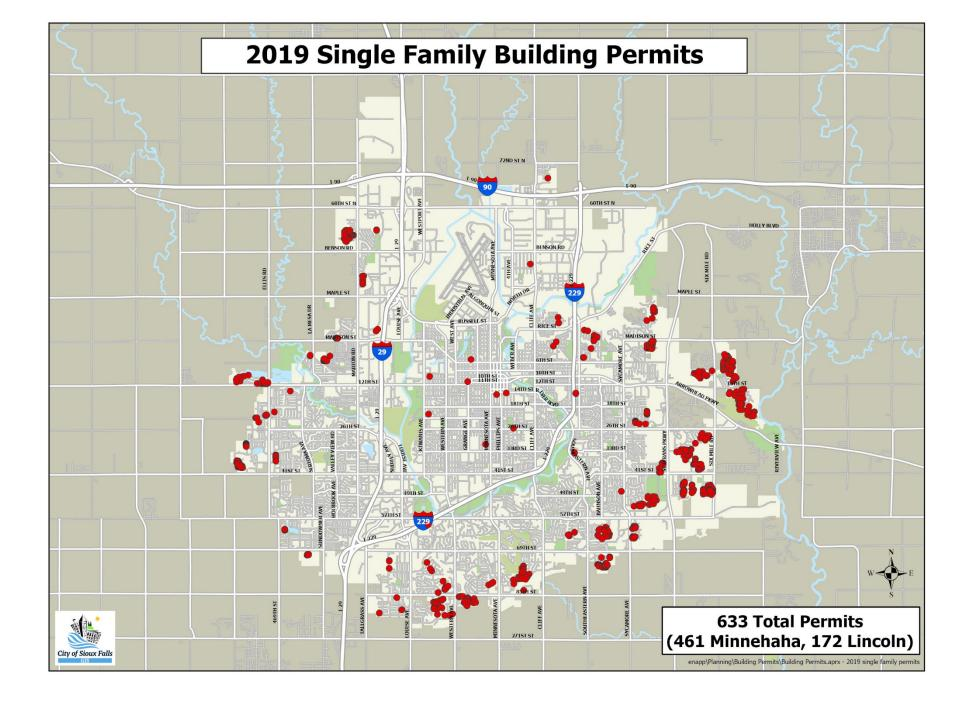
Sioux Falls Land Use Report 2019

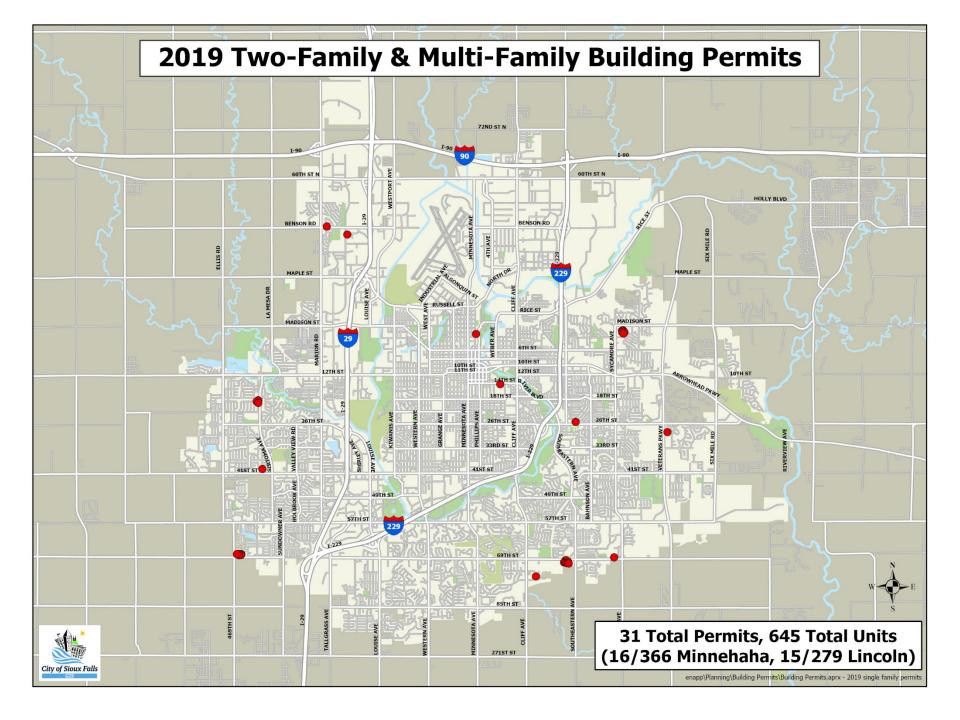


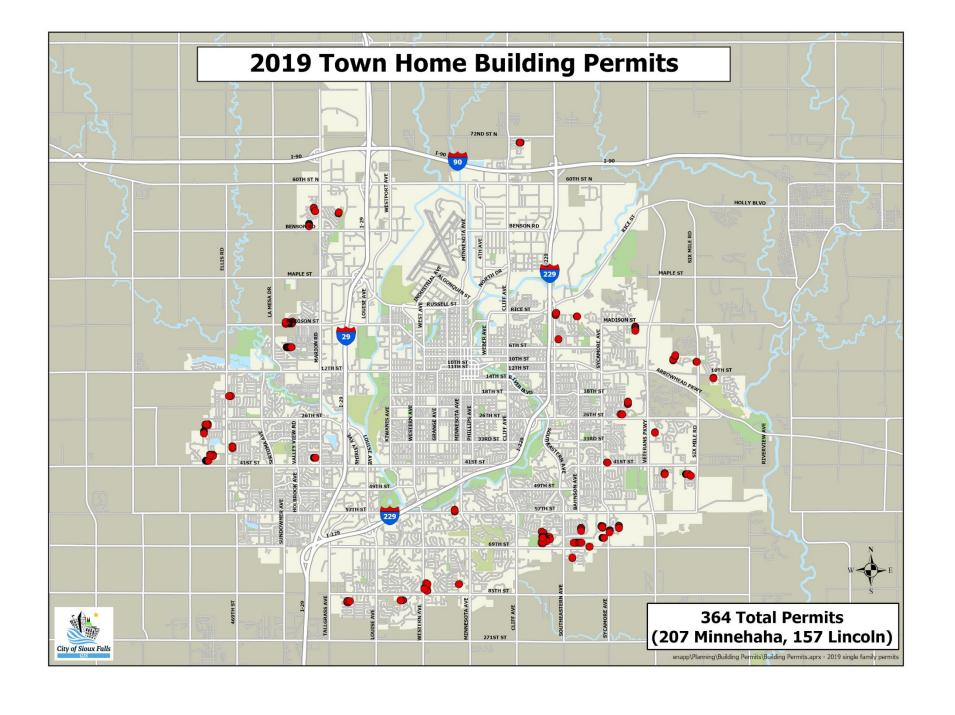


Sioux Falls New Residential Units

	<u>2016</u>	<u>2017</u>	<u>2018</u>	<u>2019</u>
Total Residential Units*	2,647	2,410	2,022	1,642
Single-Family	695	750	672	634
Two-Family	8	4	2	2
Townhouse units	355	441	403	363
Multi-Family	1,589	1,215	945	643
Manuf. Home Placements	104	61	46	35



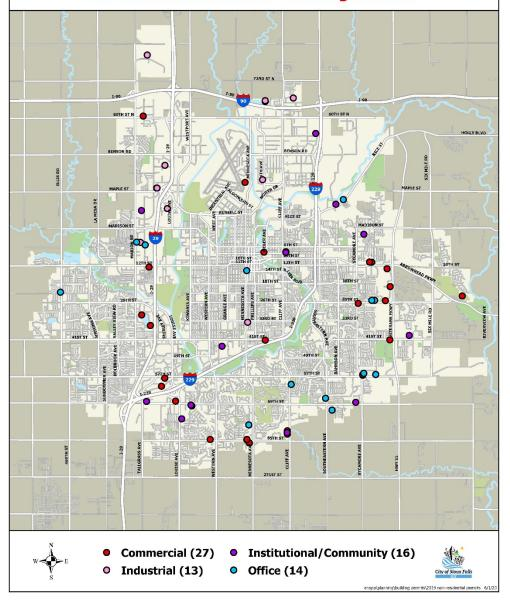


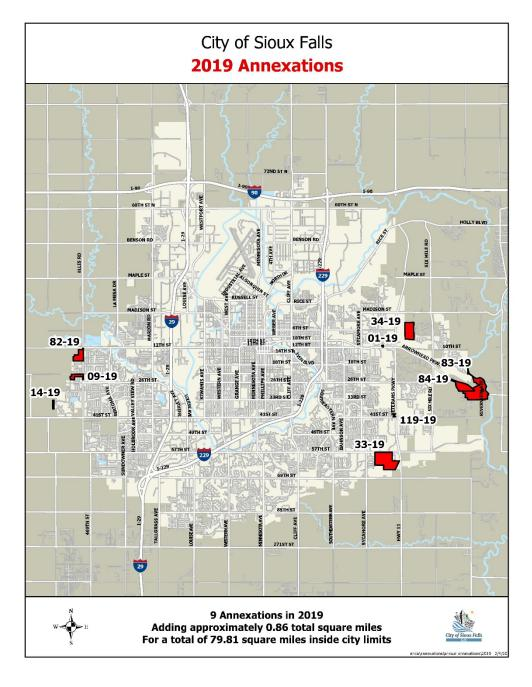


Sioux Falls New Non-Residential Permits

	2016	2017	2018	2019
Total Number New Non-residential Permits	68	109	83	60
Total Value \$	\$303.1 Million	\$268.9 million	\$303.1 million	\$332.5 Million
Number of Permits: Office	14	16	24	14
Industrial	18	49	13	13
Commercial	25	35	12	27
Institutional	11	9	9	16

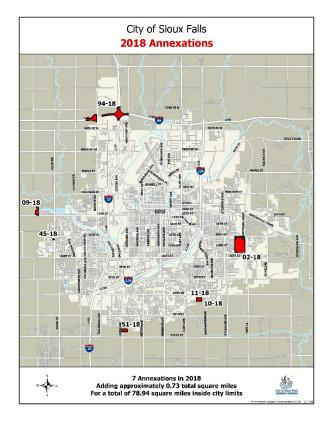
City of Sioux Falls **2019 Non-Residential Building Permits**



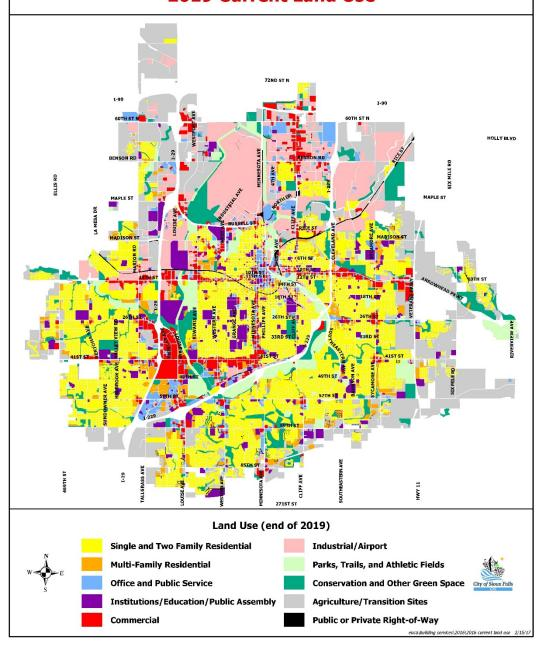


2019 Sioux Falls Annexations

2018 Annexations



City of Sioux Falls 2019 Current Land Use



2019 Sioux Falls Current Land Use Map

Land Use Acreage

Activity	2016 Acres	2017 Acres	2018 Acres	2019 Acres	Chg # Acres since 2016	Chg % Acres compared 2016
Single/Two-family	11,565	11,759	11,978	12,156	518	4.5%
Multi-family	1,492	1,567	1,644	1,704	212	14.2%
Office and Public Service	1,468	1,514	1,527	1,561	93	6.3%
Institutions/Education/Public Assembly	2,206	2,061	2,252	2,255	49	2.2%
Commercial	2,112	2,126	2,205	2,254	142	6.7%
Industrial (including airport and mining)	5,396	5,367	5,513	5,514	121	2.2%
Parks, Trails, and Athletic Field	2,100	2,100	2,168	2,350	250	12%
Natural Resource and Conservation	2,962	3,310	3,224	3,268	306	10.3%
Agriculture	8,542	8,136	7,706	7,537	1005	11.8%
Developable Lots	2,755	2,819	2,778	2,850	95	3.4%

9 Year Land Use Change in Sioux Falls (2010-2019)

1,632 additional single-family acres

508 additional acres of multi-family acres

308 additional commercial acres

354 additional park acres

• 3,850 less agriculture acres

2019 Sioux Falls Structures and Units

Туре	# Structures- 2019	# Dwelling Units - 2019
Residential	51,428	79,453
Single-Family	43,014	43,014
Twin Home/Duplex	1,601	3,151
Townhome	684	2,886
Apartments	1890	24,742
Manufactured Housing	3,418	3,398
Other Residential	14	976
Office	965	
Institutional	507	403
Commercial	1,372	
Mixed-Use	91	580
Industrial	1,273	